THE FACTORY AUTOMATION COMPANY

FANUC

ROBOSHOT α -SiA series

High Precision Electric Injection Moulding



10





Highest precision and reliability



years of ROBOSHOT technology

intelligent automation – 100% FANUC

Lift up to 2.3 tons - choose from over one hundred robots with payload capacities ranging from 1 kg to 2.3 tons.

Multi-robot welding cells – easy automated welding thanks to seamless connectivity and a single user-friendly CNC interface.

CO₂ laser packages for efficient automated laser cutting.

Visual bin picking – gives robots the ability to identify and pick loose parts and even bags from a bin.

Optimised energy

usage – intelligent

energy management

Retool in just 0.7 seconds -FANUC ROBODRILL, our vertical machining centre, is designed for maximum efficiency.

> High-precision electric injection moulding - with the FANUC ROBOSHOT a-SiA series.

> > Ultra-fast picking, assembling and sorting - FANUC's range of delta robots are ideally suited to highspeed handling processes requiring a great deal of versatility.

With three core product groups, FANUC is the only company in its sector to develop and manufacture all its major components in-house. Every detail, both hardware and software, undergoes stringent quality control checks as part of an optimised chain. Fewer parts and lean technology make FANUC solutions reliable, predictable and easy to repair. They are made to run and provide you with the highest uptime on the market.



All FANUC products - industrial robots, CNC systems and CNC machines share a common servo and control platform, providing seamless connectivity and making full-automation scenarios really simple. Since all products share common parts, spare parts management with FANUC is fairly efficient. Plus, global standards make it very easy to go international with FANUC.



Replace up to 8 steps, including pre-machining, hardening, finishing and ficturing, with one ROBOCUT wire-cut EDM machine.



No need for safety fences -FANUC collaborative robots allow easy integration into human workspaces for even more manufacturing efficiency and improved health and safety.



The solution for high-speed precision applications, such as assembly, pick and place, inspection and packaging - FANUC SCARA series robots.

CNC precision for higher productivity

With some 23 million servomotors and 4.7 million CNC controls installed worldwide, we are not only the world's biggest producer of motors but also experts in servo technology and tooling. Long proven in FANUC machining centres, FANUC employs this same state-of-the art CNC technology in ROBOSHOT to provide an unrivalled electric injection moulding solution. The results are huge versatility, utmost precision of movement and extremely short cycle times to produce larger quantities of consistently high-quality parts.

> FANUC ROBOSHOT 0-5100i/

-

Your benefits with **FANUC ROBOSHOT:**

- maximum precision
- proven reliability
- excellent repeatability
- ultimate process control
- very low maintenance

Perfection from your mould!

control as well.

Mould validation represents an essential part of FANUC's extensive range of services and is conducted in our especially equipped technical centres. Just show us your mould and we will show you what ROBOSHOT can do with it. Always there when you need us, passionate and committed, we are your partner of choice when it comes to a wide range of injection moulding applications.

In-house servo technology makes the difference

ROBOSHOT's movements are entirely controlled by FANUC designed and built CNC controlled servo drives. This not only results in the fastest acceleration on the market but - in order to ensure ultimate accuracy and exceptional reliability across all processes - highly precise motion, position and pressure



Electrically driven axes

Every FANUC ROBOSHOT comes with 4 servomotors as standard. Additional servomotors can be added as options. This enables separate control of ROBOSHOT's movements - clamp opening and closing, ejector, screw, and injection - and results in a highly precise and stable process.

World-beating CNC reliability

Drawing on 60 years of continuous development, the centrepiece of the FANUC ROBOSHOT is the most reliable CNC control in the world. User friendly and featuring all the standard interfaces, it delivers fast processing times and consistent parts quality.

Versatile clamp unit

ROBOSHOT's versatile clamp unit features generous tie bar spacing as well as auto die-height and optional extended die height functions. The automatic clamp force optimisation checks and automatically adjusts minimum clamp force, giving you increased security and eliminating the need to adjust the clamp force manually.

Other clamp unit features include:

- 5 point toggle mechanism
- very rigid platens
- ball drive ejector system • optional linear guide rails

Extremely consistent injection moulding

with minimal weight deviation thanks to:

- precise V-P switchover
- precise pressure control in 1 bar steps
- precise temperature control in 0.1 °C steps
- precise AI pressure profile control
- precise metering control functions

Very low maintenance costs -

maximum machine uptime, fewer components and less wear

High-performance injection unit

ROBOSHOT's injection unit features an AI Metering Control that uses torque rather than speed control to achieve a variable screw rotation speed. Its AI Backflow Monitor shows what is happening inside the valve, so you can monitor the closing characteristics as well as the wear status of the check ring. The AI Pressure Trace controls the pressure curve to ensure stable injection moulding even if an internal violation occurs. Additional horizontal and vertical injection units can also be added to the ROBOSHOT for multi-component moulding.

Other ROBOSHOT injection unit features include:

- position control in 1 micro steps
- flexible range of screws and barrels



Versatile machinery for all applications

With models capable of exerting clamping forces from 150 kN to 4500 kN, FANUC ROBOSHOT is ideally suited to a diverse range of straightforward as well as sophisticated injection moulding tasks. Offering huge versatility, ROBOSHOT's unique strength is the freedom it provides you to produce almost anything using just one machine – whether that be delicate items such as camera lenses to products, such as battery cases, that require high levels of exertive force to produce. What is more, thanks to its high level of specification, even standard ROBOSHOT machines can be used to produce specialised items such micro components, casings and even metal and ceramic parts.















High precision moulding

Thin wall moulding

Multi component moulding

Precise moulding

MIM/CIM

Micro-injection moulding



LSR moulding

FANUC ROBOSHOT for the **Automotive industry**

With a host of functions designed specifically to resolve the issues – such as gas venting or variations in plasticising time and volume – that can impact the production of automotive parts, FANUC ROBOSHOT is ideally suited the large scale manufacture of automotive parts. The most reliable machine on the market, ROBOSHOT will just keep on producing flawless parts over the long term, delivering excellent cycle times and requiring minimum maintenance. Repeatability is also in a class of its own, with the machine delivering exactly the same quality after 50,000 cycles as it did on the first shot. What is more, because production runs in the automotive industry change frequently, ROBOSHOT comes with 6 different screw sizes, providing you with the power to adapt and enjoy outstanding versatility from a single machine.

High-duty injection units for long holding times

The production of thick-walled automotive parts, such as POM components for vehicle safety systems, often requires machines to be capable of long holding times. ROBOSHOT is available with high-duty injection units that are ideally suited to the production of these kinds of components.

Quality assurance and traceability made easy

For full transparency and superior quality management, ROBOSHOT comes with up to 16 Multi Cavity Pressure Channels, cavity balance monitoring and historical data collection. To save money, ensure easier operation and minimise external components, monitoring is done via the CNC. You just select the required part quality.

Hydraulic and fully integrated servo cores

Automotive parts frequently require cores. For these kinds of applications, ROBOSHOT is also available with hydraulic and fully CNC controlled servo cores.











Optimal networking using Euromap 63

Euromap 63 is a quality information management system for globalised and larger scale of moulding plants.

- Central production monitoring
- Process data capture & extraction
- Machine status visualisation
- Customised reports



FANUC ROBOSHOT for the **Electrical industry**

Producing high numbers of small electrical components requires excellent cycle times and maximum repeatability. This is where ROBOSHOT comes into its own, given smart functions designed to compensate for changes in material viscosity such as Precise Metering 2+3 or AI metering control. The excellent acceleration delivered by ROBOSHOT's electric servomotors is also ideally suited to creating the thin walls that these parts often demand. Active gas venting also further enhances the quality of these components.

Absolutely constant dosing

FANUC Precise Metering 3 provides the exact dosing required to produce small high-precision parts such as liquid crystal polymer connectors for PCB boards. This function checks the volume after plasticising, automatic V-P and decompression adjustment. Product quality is improved thanks to constant plasticising volume for low viscosity materials, reduced parts weight variation and the avoidance of bubbles and silver strings.

Quality assurance and traceability made easy

For full transparency and superior quality management, ROBOSHOT comes with up to 16 Multi Cavity Pressure Channels, cavity balance monitoring and historical data collection. To save money, ensure easier operation and minimise external components, monitoring is done via the CNC. You just select the required part quality.

Very precise insert moulding

For processes requiring inserts, ROBOSHOT can be supplemented with a FANUC 6-axis Robot fitted with FANUC *i*RVison, the product of 30 years of experience in intelligent vision systems. Equipped with this technology, the robot picks and places inserts with an amazing degree of accuracy and repeatability. Perfect for small parts, this solution does not require an external guide or fixing.











1-Anti-A

Made for micro moulding

Only FANUC offers a 15t electric injection-moulding machine. Designed to save precious floor space, this solution is ideal for use with very small moulds and to produce very small parts.



FANUC ROBOSHOT for the **Medical industry**

With human lives sometimes at stake, quality, reliability and repeatability are critical to the production of medical products. Products moulded for medical applications are also often transparent, making gas venting and changes in viscosity important issues. FANUC's highly sensitive pre-injection process resolves these issues, with ROBOSHOT's smart AI Metering Control function compensating for variations in viscosity to ensure consistent results whatever the process. What is more, because ROBOSHOT is equipped with 6 different screws as standard, manufacturers can easily alter production to accommodate different types of product.

Integrated hot runner control

Featuring up to 96 channels, this function saves time uploading new moulds by allowing machine operators to use data and parameters stored in the central monitoring control.

Quality assurance and traceability made easy

For full transparency and superior quality management, ROBOSHOT comes with up to 16 Multi Cavity Pressure Channels, cavity balance monitoring and historical data collection. To save money, ensure easier operation and minimise external components, monitoring is done via the CNC. You just select the required part quality.

Historical traceability

Given the nature of medical products, acquiring and storing process data is critical. To make this easy ROBOSHOT is available with smart features – such as Euromap 63 and FANUC LINK *i* – designed to capture and store data on a central server and provide complete part traceability.










Process graphics as standard

Just what you need for setting up, validation and on-going monitoring.

- Reference data curve storage
- Quality control outputs
- Multiple curve display
- Ideal Process optimisation tool





FANUC ROBOSHOT for the **Optical industry**

Injection moulding products for the optical industry involves some unique challenges. In contrast to standard injection moulding processes, injection speeds tend to be very slow and walls often thick. Capable of controlling slow processes with the utmost of precision, ROBOSHOT offers manufacturers huge benefits in this regard. High-pressure and precise injection speed control to as low as 0.1 mm per second as well as high-duty injection provide additional advantages. As does, optimised screw and barrel technology for transparent materials.

High-duty injection units for long holding times

The production of components for the optical industry often demands machines are capable the long holding times necessary to produce thick walls. ROBOSHOT is available with high-duty injection units that are ideally suited to the production of these kinds of components.

Increase the quality of your optical parts

For optical parts control of the mould temperature is critical for surface quality. Integrating this functionality into the control saves time and helps prevent errors. Sensitive pre-injection and active gas venting resolves venting issues resulting from high material volumes and faster compression. Consistent moulding is enabled by the clamp and ejector compression function.

Sensitive handling solutions

Avoiding surface defects is crucial when loading and unloading delicate optical parts. FANUC robots provide the dexterity to handle this kind of sensitive handling requires.











Made for micro moulding

Only FANUC offers a 15t electric injection-moulding machine. Designed to save precious floor space, this solution is ideal for use with very small moulds and to produce very small parts.






Lowest energy consumption worldwide

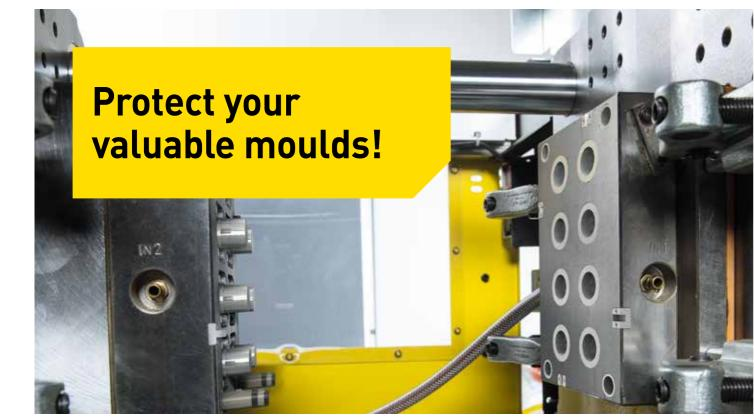
FANUC's superior servo technology and intelligent energy recovery reduce ROBOSHOT's energy consumption by 50–70% compared to hydraulic machines and by up to 10–15% compared to other manufacturers' electrical machines. Given very low maintenance costs, very high levels of uptime, fewer components and less wear, FANUC ROBOSHOT provides the lowest Total Cost of Ownership on the market.





Power consumption screen

Fitted as standard and including an energy analysis page, this function identifies where energy is consumed during the cycle, enabling you to optimise consumption and identify regenerative power.



Maximum mould and ejector protection

FANUC AI Mould and Ejector Protection provides the best mould protection on the market. Built to minimise downtime, it even indicates when greasing is required or the mould is worn.

Mould and ejector protection in both directions

Should an event occur, ROBOSHOT protects your mould during the full opening and closing cycle - Its unique Mould Protection function, measures the motor torque and stops the machine immediately if there is a restriction. The same technology also protects the ejector's forward and reverse movement.

Reliable protection at no cost to speed

Unlike the protection on hydraulic systems, ROBOSHOT's Mould Protection functionality has zero impact on clamp closing speeds. This kind of high-speed responsiveness is provided by its electric drives. Clamp tolerances are also programmable across the entire mould movement.

Your benefits with FANUC AI Mould and Ejector Protection:

- no damage to moulds
- no repair costs
- no costly downtime
- very easy set-up just turn on and determine a min/max percentage of the torque
- no loss in moving speed



Optimised clamp force setting and fewer part defects

FANUC Clamp Force Adjustment checks and automatically adjusts the minimum clamp force, providing increased security and eliminating the need to adjust the clamp force manually.

Your benefits with FANUC Clamp Force Adjustment:

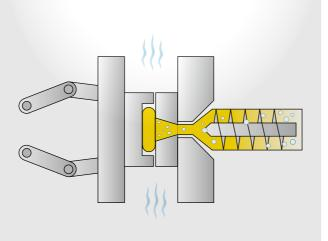
- reduced mould wear
- increased machine life
- reduced part defects
- less energy consumption
- reduced start-up time



For more information: Scan the code to see FANUC's unique mould protection system in action.

Sensitive FANUC CNC controlled pre-injection

Just right for sophisticated tasks such as the production of light guides and providing a reliable solution for air venting over the parting line, ROBOSHOT's pre-injection functionality enables the time between the beginning of injection moulding and clamping force build-up to be determined freely.



Unique process control and wear monitoring

FANUC Backflow Monitor shows you what is happening inside the valve, allowing you to monitor the closing characteristics as well as the wear status of the check ring. The injection process is also shown as a curve on the screen, enabling you to check and change your parameters should any irregularities occur. This allows the user to see the effect of process condition changes against the behaviour of the check valve. It even helps identify the onset of valve wear without disassembly of the barrel assembly.

Your benefits with **FANUC Backflow Monitor:**

- constant process monitoring
- more transparent injection process
- easy detection of irregularities
- early scheduling of maintenance task
- predictable timing for exchanging the check ring



The FANUC Backflow Monitor. On the left: stable back-flow. On the right: evidence that material is leaking and that valve slider closing times are inconsistent.

Remote monitoring with ROBOSHOT-LINK*i*

LINK*i* is a product and quality information management tool that manages up to 100 ROBOSHOT machines in real time from remote PCs or smart devices.

Status monitor

- achieves lower cost and higher operation rate
- monitors power consumption

Quality information

- provides traceability and advanced quality analysis
- investigate cause of failure and moulding repeatability

Diagnosis

- alarm history
- operation and parameter change history
- Remote operation functions

Constant parts weight no need for decompression

FANUC Precise Metering 2+3 is an additional function designed to avoid uncontrolled volume flow between the end of plasticising and decompression. Precise Metering 2 provides advanced decompression control with reverse rotation of the screw after plasticising, while Precise Metering 3 checks the volume after plasticising, automatic V-P and decompression adjustment. Set to automatic mode there is no need to set various different parameters – all you need do is switch on!



Precise metering for maximum precision and stability

Your benefits with **FANUC Precise Metering 2+3:**

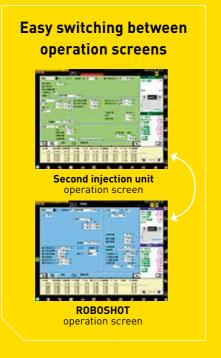
- constant plasticising volume for low viscosity materials
- reduced part weight variations
- avoidance of bubbles and silver strings
- automatic V/P adjustment (PMC)
- automatic decompression adjustment
- higher parts quality fewer bad parts

Multi-component injection moulding

You can use ROBOSHOT for multi-component injection moulding by adding versatile and easy-to-integrate vertical and horizontal injection units. This advanced moulding technique allows you to inject three different components simultaneously. The vertical SI-20A unit fits on top of the ROBOSHOT, the horizontal SI-300HA unit slots onto the side. These additional injection units make it possible to inject two or three different components in one production run. Powered by FANUC's powerful CNC, the injection units offer the same levels of accuracy and repeatability as ROBOSHOT.

Your benefits

- fully integrated FANUC CNC
- easy to integrate
- flexible configuration
- turnkey solutions
- cost efficient



			FANU	C ROBO SI-20A	SHOT		F/	ANUC R SI-30		т
Item	Unit		Sp	ecificat	ion			Specif	ication	
Screw diameter	mm	14	16	18	20	22	26	28	32	36
Screw stroke	mm	56	56	75	75	75	95	95	128	144
Maximum injection volume	cm ³	9	11	19	24	29	50	58	103	147
Maximum Injection speed	mm/s		1	300				33	30	
Maximum injection pressure	MPa	200	180	140	130	120	260	240	220	190
Maximum pack pressure	MPa	180	160	120	110	100	260	220	200	170
Maximum injection rate	cm³/s	46	60	76	94	114	175	203	265	336
Maximum screw rotation speed	min ⁻¹		1	250				4	50	
Nozzle touch force	kN			3				1	5	
	Barrel			3					3	
Number of heaters	Nozzle			1					1	
Heater capacity	kW	2.4	2.8	3.1	3.5	3.8	6.5	7.2	8.4	9.1
Machine weight	ton	≈0.65 (i	njection	unit) ≈0	.15 (cont	rol unit)		1	.9	



The ROBOSHOT SI-20A vertical injection unit

This vertical injection unit can be installed on top of the ROBOSHOT. Two different types of units can be adapted to a machine range of 100 ton to 300 tons. Fitted with FANUC's latest CNC, the unit offers stable, precision moulding and is encased in a space-saving electrical cabinet.

Features and benefits

- controlled by FANUC's latest CNC
- same accuracy and repeatability as any other ROBOSHOT
- can be installed on current ROBOSHOT models
- integrated screen on ROBOSHOT operation screen

The ROBOSHOT SI-300HA horizontal injection unit

This horizontal injection unit can be fitted to the side of the ROBOSHOT α -SiA models. Optional FANUC servomotors are available to control rotary tables from the ROBOSHOT SI-300HA. It is flexible and easy to integrate into your ROBOSHOT cell.

Features and benefits

- controlled by FANUC's latest CNC
- same accuracy and repeatability as any other ROBOSHOT
 exchangeable between different ROBOSHOT models



Your efficiency benefits

- Quick & Simple Startup Robotisation Package (QSSRP)
- seamless loading and unloading or insert placing
- easy robot-accessibility
- turn-key solutions





Designed for easy automation

The FANUC Quick & Simple Startup Robotisation Package (QSSRP) enables you to install tending robots in just a few steps. Easy robot access unloading components as well as an ergonomically designed work area ensures easy access to the machine. For more demanding automation scenarios, FANUC's comprehensive network of dedicated European partners possess the know-how and technical expertise you need to create the ideal solution for your production facility. Another plus: all FANUC products speak the same language and share a common servo and control platform something that makes learning and operating them extremely easy.

Ready to integrate: Thanks to new interfaces and smart functions such as integrated hot runner and mould temperature controls, FANUC ROBOSHOT facilitates flexible integration into existing production systems. Unlike any other machine of its kind, FANUC ROBOSHOT includes an extensive package of functions for the most common injection moulding applications.



Create your FANUC Moulding Cell

The product of almost 30 years of experience in vision systems, FANUC *i*RVision fitted to a FANUC 6 axis Robot makes an extremely productive alternative to a gantry.

Quick and easy insert placement

- reliable visual picking and quality control prior to insertion
- very exact and highly repeatable insert placement without
- the need for mechanical guides
- positional accuracies of +/- 0.02mm

Visual error proofing

- FANUC's integrated vision system, *i*RVision, identifies part errors according to cavity
- visual identification of part defects or tiny faults such a single dot in a group of parts
- no revalidation of the production process necessary
- saves a considerable amount of time
- only 1 camera required for multiple cavities

Part placement and orientation

- FANUC's *i*RVision provides a simple part placement solution
- inspection of each part on a conveyor
- identification of the cavity automatically
- an immediate decision is made



World-beating CNC reliability

Drawing on 60 years of continuous development, the centrepiece of the FANUC ROBOSHOT is the most reliable CNC control in the world. User friendly and featuring all the standard interfaces, it delivers fast processing times and consistent parts quality.

Simple maintenance – early detection

The intuitive visual maintenance interface on FANUC's CNC facilitates faster recoveries after servicing. The integrated early warning system identifies errors before they occur, ensuring maximum precision and consistent quality standards.

- 15" colour touchscreen display
- intuitive *i*HMI home screen
- quick and easy data input
- Ethernet AND USB interfaces

- 15" colour touchscreen display
- intuitive *i*HMI screen

CF card

FANUC

IMPROVEMENT

UTILITY

USB

Ž)

(m)

- easy data input and minimal keypad entry
- improved interface to robot operation screen
- precise predictive maintenance
- easy-to-use control screen
- supports multiple languages



FANUC ROBOSHOT series

Choose the right model for your application

		Cl	amping ur	nit		
Tonnage	Max./min. form height	Closing stroke	Location Ring Diameter	Tie Bar Spacing (HxV)	Platen Size (HxV)	Ejector stroke
kN	mm	mm	mm	mm	mm	mm

					Injection	n unit						Machine weight
			IS180,	/ IS200	IS52	25 / IS330 / IS	5240	IS80	00 / IS500 / IS	5270		
Screw diameter	Injection stroke	Max. injection volume	Max. injection pressure	Max. injection speed	Max. injection pressure (high-pressure injecting)	Max. injection pressure	Max. injection speed	Max. injection pressure (high-pressure filling)	Max. injection pressure	Max. injection speed	Nozzle Contact force	
mm	mm	cm³	bar	mm/s	bar	bar	mm/s	bar	bar	mm/s	kN	kg

									14	E/	9		2500			2500			
α-S15 <i>i</i> A		150	260-130	1/0	<i>a</i> / 0	2/0 - 225	255 x 2/0	50	16	56	11		2500	525		2500	800	F	IS525 – 1450
α-5151A	867 (<u>965 * 1534</u>)	150	260-130	160	0 60	26U X 235	355 x 340	50	18	75	19		2300	525		2300	800	5	IS800 – 1500
									14	56	9		2500			2500			
									16	50	11	3300	2300			2300			
<mark>α-S30iA</mark>		300	330-150	230	Ø 100	310 x 290	440 x 420	60	18		19	3000	2600	525	3000	2600	800	9	IS525 - 2000 IS800 - 2000
	977 × ¹³²⁵ × 1710								20	75	24		2700			2700			
									22		29		2200			2200			

α- S50 iA		500 / 650	Double pl. 350-150 400-150 Single pl. 410-210 460-210	250	Ø 125	360 x 320	500 x 470 70	-	20 22 26 28	95	24 29 50 58			3600 3400 2900 2500	2800 2600 2100 1900	330	3600 3400 2750 2400	2800 2600 2100 1900	500	15	IS300 Double pl. – 2900 IS300 Single pl. – 2850 IS500 Double pl. – 3100 IS500 Single pl. – 3050
									32	75	76 29				1500						
									22	/5	29	2600		3400	2600		3400	2600			
			Double pl. 450-150						26	95	50	2000		5400	2000		3400	2000			IS200 Double pl 4400
α-S100 <i>i</i> A		1000	550-150	350	Ø 125	640 x 610	660 x 610 100		28	/3	58	2400	200	3200	2400	330	2800	2400	500	15	IS200 Single pl 4250 IS330 Double pl 4400
4-5100/A		1250	520-220	550	0125	400 x 410			32	128	103	2200	200	2700	2200	550		2200	500	15	IS330 Single pl 4250 IS500 Double pl 4550
	k 1213 k 1962 * 2312 k 4482		620-220						36	144	147	1900		2200	1900			1700			IS500 Single pl. – 4400
									40	144	181	1600			1600						

								_	26	95	50	2600		3400	2600	-					
									28		58	2400		3200	2400						
<mark>α-S130i</mark> A	1300	570-200 670-200	400	125	530 x 53	0 730 x 730	100		32	128	103	2200	200	2700	2200	330				15	IS200 - 4900 IS330 - 4900
									36	1	147	1900		2200	1900						
									40	144	181	1600			1600]					
									22	75	29			3400	2600		3400	2600			
<mark>α-S150<i>i</i>A</mark>		Double pl. 500-200							26	95	50			5400	2000		5400	2000			Small Capacity
(small capacity)	1500 /	600-200	440	Ø 140	540 v 51	0 800 x 750	150		28	75	58			3200	2400	330	2800	2400	500	15	IS330 Double pl 6400 IS330 Single pl 6150
capacity)	1800	Single pl. 575-275	440	0100	500 x 51	0000 x 730	130		32	128	103			2700	2200			2200	500	15	IS330 Double pl 6550
		675-275							36	144	147			2200	1900			1700			IS330 Single pl. – 6300
									40	144	181				1600						

FANUC ROBOSHOT series

Choose the right model for your application

		CL	amping ur	nit			
Tonnage	Max./min. form height	Closing stroke	Location Ring Diameter	Tie Bar Spacing (HxV)	Platen Size [HxV]	Ejector stroke	
kN	mm	mm	mm	mm	mm	mm	

					Injectior	unit						Machine weight
			IS180 /	/ IS200	IS52	25 / IS330 / IS	5240	IS80	00 / IS500 / IS	270		
Screw diameter	Injection stroke	Max. injection volume	Max. injection pressure	Max. injection speed	Max. injection pressure (high-pressure injecting)	Max. injection pressure	Max. injection speed	Max. injection pressure (high-pressure filling)	Max. injection pressure	Max. injection speed	Nozzle Contact force	
mm	mm	cm³	bar	mm/s	bar	bar	mm/s	bar	bar	mm/s	kN	kg

								32		121	2800		3800	2800				
		Double p	L.					36	150	153	2800		3450	2000				
α-S150 <i>i</i> A		Double p 500-200 1500 / 600-200 1800 Single p	440	Ø 140	560 x 510	800 v 750	150	40		188	2600	200	2800	2600	330		30	IS300 Double pl 7050 IS300 Single pl 6800
4-3130/A		1800 Single p 575-275 675-275	L.	0100	500 x 510	000 x 7 30	130	44	176	268	2200	200		2200	330		50	IS500 Double pl 7200 IS500 Single pl 6950
	K 1408 → K 2022 5485 →	675-275						48	170	318	1900			1900				
								52	208	442	1600			1600				
								32	150	121			3800	2800				
								36		179			3450	2800				
<mark>α-S220iA</mark>		2200 650-250 750-250	550	160	650 x 650	000 - 000	150	40	176	221	1900	200	2800	2600	330		30	IS200 - 8700
α-3220/A		750-250	0 550	100	000 X 000	900 X 900	150	44	176	268		200		2200	330		30	IS330 - 8700
								48		318				1900				
								52	208	442	1600			1600				

										32		121			3800	0000					
	10.000									36	150	153			3450	2800					
	····									40		188			2800	2600					
<mark>α-S250iA</mark>			2500 / 3000	650-300 750-300	600	Ø 160	710 x 635	5 1030 x 960	200	44	176	268				2200	330			30	IS330 – 12500
	Contraction of the second seco									48	170	318				1900					
		1765 K 6377								52	208	442				1600					
										56	260	640				1400					
										40	150	188	2800			2800		2800			
										44	176	268	2000			2000		2600			
		Ĩ ╒ ╤╤╨ ╔ ╒═╤╧═╤╤ _┍								48	170	318	2700			2700		2300	270		
α-S300 <i>i</i> A			3000 / 3500	650–300 750–300	600	Ø 140	810 x 710	0 1130 x 1030	200	52	208	442	2400	200		2400	240	2000		30	IS240 – 14200
a-3300/A			3500	750-300	000	0100	010 x / 10	1130 x 1030	200	56		640	2250	200		2250	240	1720		50	IS270 – 13700
	Production of the local division of the loca	1850 <u>2990 * 3872</u>								64	260	836	1750			1750					
		6977								68	200	944	1550			1550					
										72		1059	1350			1350					

						Į	56		- / 640			2250				
							64	2/0	-/ 836			1750				
							68	200	944	2800		1550				
<mark>α-S450iA</mark>		1000-350 900	0 Ø 200	920×920 13	800×1300 250		72		1059	2000	180	1350	240		30	IS180 - 29700
						5	80		1810 / -	2500						IS240 - 24000
	2244 9483/8328						90	360	2290 / -	2000						
						1	100		2827 / -	1600						

Efficient FANUC service worldwide

Wherever you need us, our comprehensive FANUC network provides sales, support and customer service all around the world. That way, you can be sure you have always got a local contact that speaks your language.

Efficient long-time productivity: FANUC Maintenance Services

To minimise impact on production and get the most out of your machine, we offer maintenance services designed to lower your machine's TCO. Whatever your production scenario, FANUC solutions keep your machine running via dedicated preventive, predictive and reactive maintenance procedures that maximise uptime and keep downtime to a bare minimum.

Efficient training: FANUC Academy

The FANUC Academy offers everything you need to upskill your teams and increase productivity – from introductory programs for beginners through to courses tailored to the needs of expert users and specific applications. Fast and effective learning, on-site training or cross machine training make up the extensive educational offering.

Efficient supply: Lifetime OEM spare parts

As long as your machine is in service, we will provide you with original spare parts. With more than 20 parts centres all over Europe, dedicated service engineers and direct online access to FANUC stores, availability checks and ordering, we keep you running whatever happens.



24/7 support



One common servo and control platform -Infinite opportunities **THAT's FANUC!**

FA

CNCs, Servo Motors and Lasers

ROBOTS

WWW.FANUC.EU

Industrial Robots, Accessories and Software

CNC Wire-Cut Electric Discharge Machines

ROBOCUT

Compact **CNC** Machining Centres

ROBODRILL ROBOSHOT Electric CNC Machines

Sr ош °⊞

ROBONANO

Ultra Precision Injection Moulding Machines

ΙοΤ Industry 4.0 solutions